

PGK Value Cards are NOW Mobile!

CONNECT YOUR CARD

Open any of the <u>5 partner golf course mobile apps</u> and select the Play Golf Kelowna button on the top right beside Tee Times.

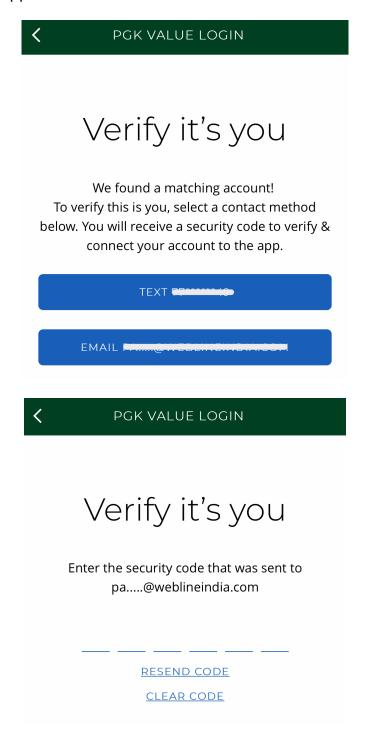
Enter the email address and phone number that you have on file with Play Golf Kelowna. One of these MUST match what is on file at the golf courses. If you do not know the email or phone number on your PGK account please visit one of our partner golf courses for assistance.

PGK VALUE LOGIN
Play Golf Kelowna.com
Connect your PGK account to the app so you can manage and use your value card.
Enter the email or phone # associated with your existing PGK account to connect:
Email
Phone
CONNECT
DON'T HAVE AN ACCOUNT? SIGN UP NOW!

Once you select CONNECT you will be asked to verify with a 6-digit code sent by email or text message. Enter the 6-digit code into the app and your PGK Value Card will now be connected.

If you have more than one PGK Value Card, repeat the process to connect another.

You will then be able to check your balance, see recent transactions, reload and redeem using the app.



Once your PGK Value Card is connected to the app you will see your card and be able to present the QR code to any partner golf shop for redemption.

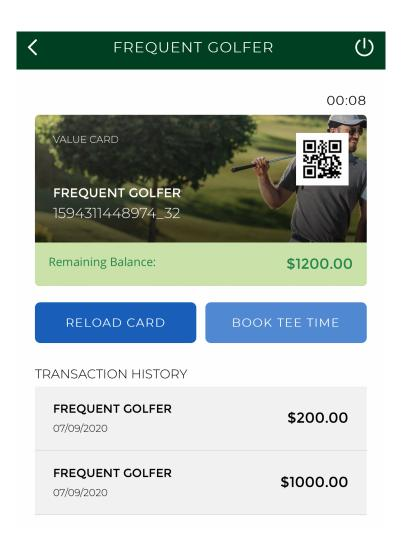
Your card can be connected to ANY or ALL of the 5 PGK partner golf course apps. You can show ANY of the apps at ANY of the courses to redeem. The choice is yours.

You can see your current balance and view your recent transactions.

If you have more than one card you can see them both in the app and toggle between them to see your balance and transactions.

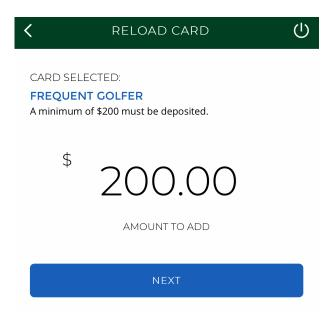
You are able to RELOAD your card in the app anytime, anywhere.

You can also be directed to the Tee Time Booking links for all 5 partner golf courses directly from the app.

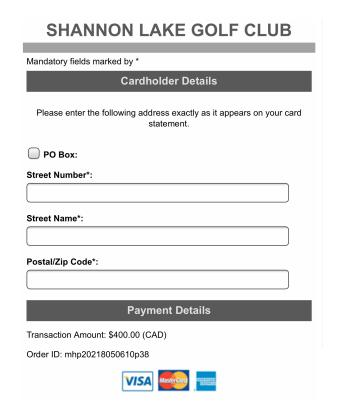


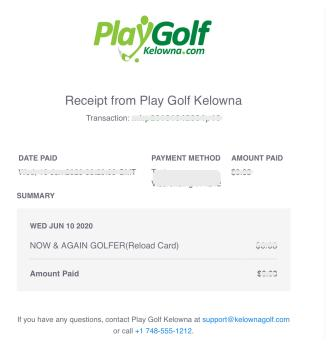
RELOAD A PGK VALUE CARD

Select the RELOAD CARD button under your current card. Enter the amount that you would like to load. You will not be permitted to load less than \$200 but can load any amount over \$200 in any increment.



Select NEXT to proceed to payment. Note: You will be directed to a Credit Card payment screen for Shannon Lake Golf Club. **This is correct.** Compete the details to add funds to your PGK card. The funds will show on the app and at the partner golf courses. You will receive a receipt from Play Golf Kelowna.

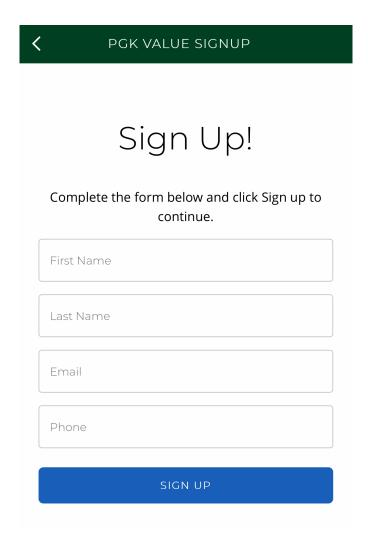




PURCHASE A PGK VALUE CARD

If you are not already a PGK Value Card holder or you wish to purchase a different card level you can do so using the app.

Select SIGN UP NOW and complete the sign up process with your name, email address and phone number. You will be asked to verify that it's you as above.



Once verified you will be able to view three Play Golf Kelowna card types - Now & Again, Frequent and Addicted and purchase the card that is right for you.

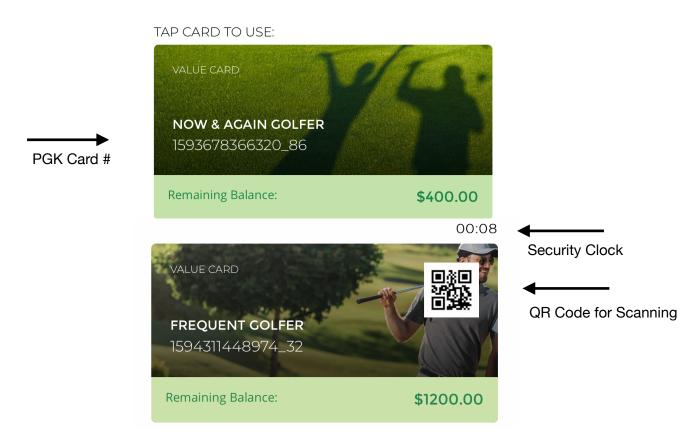
Please note: Value Cards for **35 & Under Golfers** MUST be purchased in person so that we can verify your age. Once purchased they can be re-loaded through the app.

REDEEM YOUR PGK VALUE CARD BALANCE

All four Kelowna based partners courses as well as our affiliate course - Salmon Arm Golf Club - now have scanners that will accept your PGK card QR code from the app. There is no need to carry a physical card with you any longer!

If you visit a partner practice facility and they do not yet have a scanner available, your balance can be redeemed using the 15 digit card number visible on the app.

The running clock counter is a security measure to ensure that each card is valid and connect to a smartphone, not a screen shot.



If you have any difficulty connecting or reloading your card, if you have further questions about the PGK mobile app integration, or if you have questions about any of the partner golf course apps, please visit or call one of our golf shops directly.









